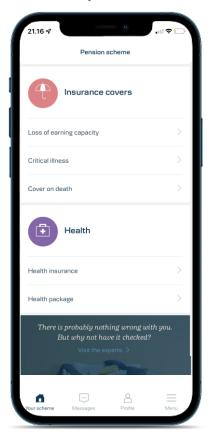
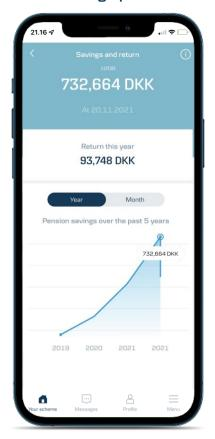


Keep track of your pension 24/7 and get help – whenever and wherever you like Your pension and healthcare schemes are just one click away

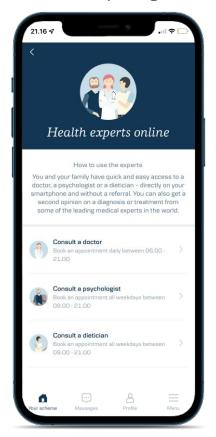
Overview and easy access



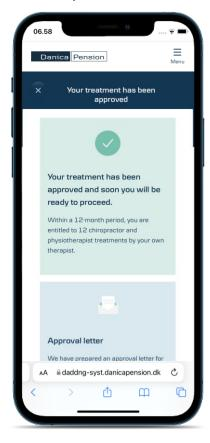
Investment and savings profile



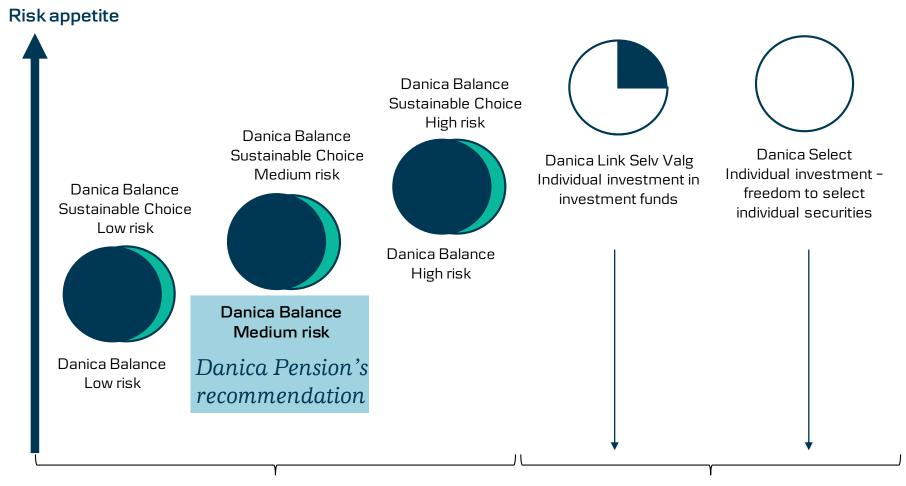
Online Health package



Digital and quick review



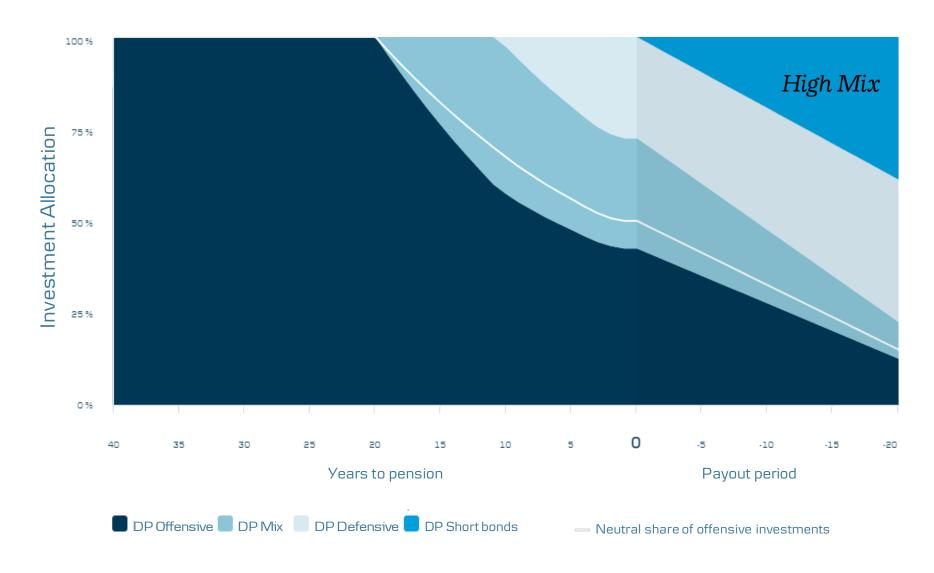
Employees choose the form of investment that best fits their individual preferences



Employees choose investments and risk



Danica Balance ensures your employees an automatic balance between return potential and risk



Danica Balance vs Danica Balance Sustainable Choice

Danica Balance		Characteristics		Danica Balance Sustainable Choice	
•		ESG integ	ration	0	
•		Active owr	nership	•	
•		Green trar	nsition	0	
	Focus o	n UN sustaina goals	•	ment o)
		d investments re, climate, w circular ecc	ater and plas		
	Compar	nies in the sha the Paris Agi	•	port)
	Green, s	ocial and sus	tainability bo	nds 🕛	
		Restrict	ions		
×		Tobac	cco	×	
×		Norn	าร	×	
×		Oil sa	ınd	×	
×		Therma	l coal	×	
×		Controversia	l weapons	×	
		Alcoh	nol	×	
		Gamb	ling	×	
		Pornogr	aphy	×	
		Military eq	uipment	×	
		Fossil f	uels	×	





4

Return 2021



Note: Danica Pensionsforsikring is the earlier SEB Pension. During the spring of 2019, Danica Pensionsforsikring's portfolio was transferred to Danica Pension. As from May 2019, the return will therefore be Danica Pension's return. Note: Investment costs have been deducted from the stated returns.

Source: Morningstar®

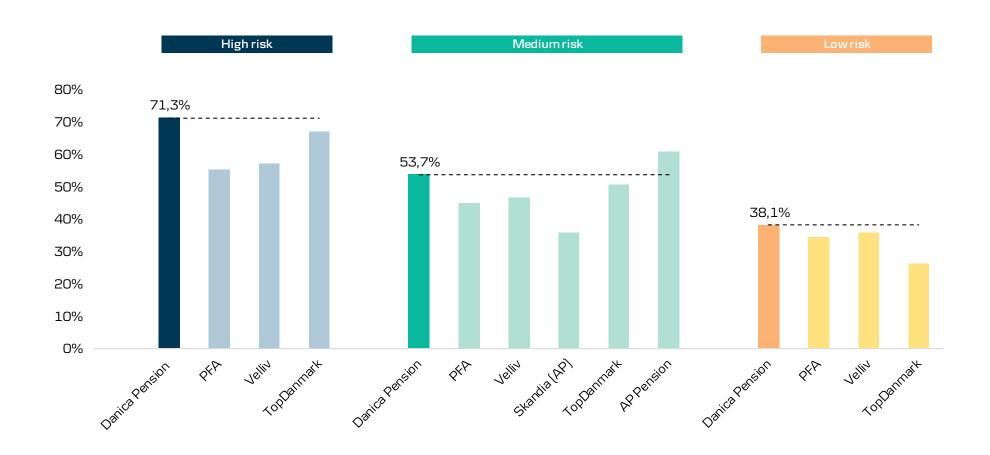


Return, January-May 2022





Return, January 2016-May 2022



Returns in Danica Balance and Danica Balance Sustainable Choice

